

Model - Single Cab	Code	Crafter 35 103kw MWB	Crafter 35 103kw LWB	Crafter 35 130kw MWB	Crafter 35 130kw LWB
Maximum Retail Price – 8-Speed Automatic		\$62,500 SZBB4B	\$64,500 SZCB4B	\$66,500 SZBB8B	\$68,500 SZCB8B
Maximum Retail Price – 8-Speed Automatic 4MOTION		-	-	\$74,000 SZBB8Z	\$76,000 SZCB8Z
Double Cab – 7-Seater - MWB (LWB)	SZH*** (SZI***)	\$5,500	\$5,500	\$5,500	\$5,500
Cowl Panel	O/P/Q	NCO	NCO	NCO	NCO
Aluminium Dropside Tray with multi layered marine birch plywood – Single Cab (incl.: folding aluminium sides, lashing rings, steps in rear, mud flaps front and rear, side marker lamps)	ZP1,6N2,8 F1	\$4,500	\$5,500	\$4,500	\$5,500
Aluminium Dropside Tray with multi layered marine birch plywood – Double Cab (incl.: folding aluminium sides, lashing rings, steps in rear, mud flaps front and rear, side marker lamps)	ZP1,6N2,8 F1	\$3,500	\$4,500	\$3,500	\$4,500
GVM increase 3,880kg	1UV	\$4,000	\$4,000	\$4,000	\$4,000
GVM increase 4,000kg	1UD	-	\$5,000	-	\$5,000
Technical Data					
Power (kW) @ rpm		103 @ 3,500	103 @ 3,500	130 @ 3,600	130 @ 3,600
Torque (Nm) @ rpm		340 @ 1,500 - 2,250	340 @ 1,500 - 2,250	410 @ 1,500 – 2,000	410 @ 1,500 – 2,000
Engine Displacement		1,968cc	1,968cc	1,968cc	1,968cc
Cylinders		Four	Four	Four	Four
Fuel Type		Diesel	Diesel	Diesel	Diesel
Fuel Injection system – Common rail direct injection		•	•	•	•
Induction system		Turbo	Turbo	Twin Turbo	Twin Turbo
Fuel tank volume in L	0M0	75	75	75	75
Emission Standard		EU 6	EU 6	EU 6	EU 6
Ad Blue and Start-Stop System		•	•	•	•
Alternator, max charging current (A)	8GV	180A	180A	180A	180A
Fuel Consumption (L/100km)					
Urban* / Extra-urban* / Combined*		8.0 / 7.2 / 7.5	8.1 / 7.4 / 7.7	8.1 / 7.5 / 7.7	8.3 / 7.6 / 7.9
Vehicle Weights and Dimensions*				_	
Unladen weight (kg) (DC)*		1,917 (2,039)	1,947 (2,069)	1,926 (2,048)	1,956 (2,078)
Payload (kg) (DC)*		1,583 (1,461)	1,553 (1,431)	1,574 (1,452)	1,544 (1,422)
Gross Vehicle Mass (kg)*		3,500	3,500	3,500	3,500
Axle load limit – front / rear (kg)*		1,800 / 2,100	1,800 / 2,100	1,800 / 2,100	1,800 / 2,100
Gross Train Mass (kg) 12% gradient		6,000	6,000	6,000	6,000
Trailer weight braked 12% gradient / unbraked		3,000/750	3,000/750	3,000/750	3,000/750
Down ball load in kg*		120	120	120	120

^{*}Maximum Retail Price (MRP) includes 15% GST and does not include on-road costs. Figures will change depending on model derivative and equipment fitted. All measurements listed are based on standard specification single cab chassis vehicles. The actual dimensions may differ slightly from the values stated here. Equipment may affect the unladen weight. A vehicles' actual payload, which is the difference between the gross vehicle weight and the unladen weight, can only be determined by weighing the individual vehicle. Specifications are subject to change without notice. Fuel consumption tested in accordance with EC directive 80/1268/EC and based on NEDC procedure unless stated otherwise. The fuel consumption is measured on European specification cars and may vary depending on specification, road condition, tyres and driving behaviour. Please refer to brochure for further information. Issued 6 January 2020.

Key: • (Standard) NCO (No Cost Option) - (Not available)

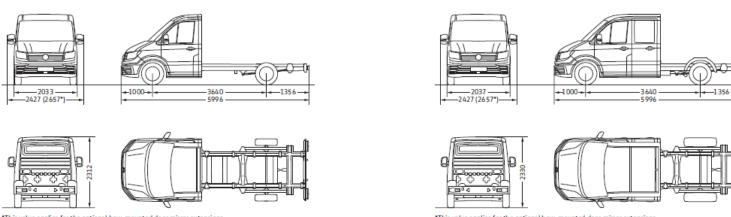
 Model – Single Cab
 Crafter 35
 MWB
 130kw
 130kw
 130kw
 130kw
 130kw
 120kw
 MWB
 LWB
 MWB
 LWB

Crafter 35 Chassis medium wheelbase with single cab

Crafter 35 Chassis medium wheelbase with double cab

Crafter 35 Chassis long wheelbase with double cab

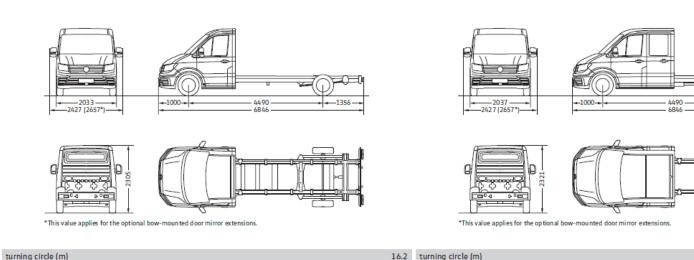
16.2



*This value applies for the optional bow-mounted door mirror extensions.

turning circle (m) 13.6 turning circle (m) 13.6

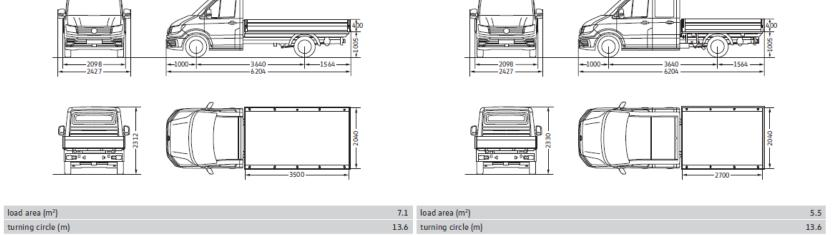
Crafter 35 Chassis long wheelbase with single cab



^{*}Maximum Retail Price (MRP) includes 15% GST and does not include on-road costs. Figures will change depending on model derivative and equipment fitted. All measurements listed are based on standard specification single cab chassis vehicles. The actual dimensions may differ slightly from the values stated here. Equipment may affect the unladen weight. A vehicles' actual payload, which is the difference between the gross vehicle weight and the unladen weight, can only be determined by weighing the individual vehicle. Specifications are subject to change without notice. Fuel consumption tested in accordance with EC directive 80/1268/EC and based on NEDC procedure unless stated otherwise. The fuel consumption is measured on European specification cars and may vary depending on specification, tyres and driving behaviour. Please refer to brochure for further information. Issued 6 January 2020.

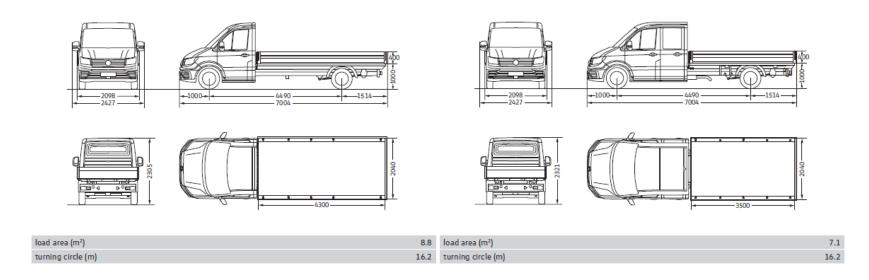
Crafter 35 Dropside Van medium wheelbase with single cab

Crafter 35 Dropside Van medium wheelbase with double cab



Crafter 35 Dropside Van long wheelbase with single cab

Crafter 35 Dropside Van long wheelbase with double cab



^{*}Maximum Retail Price (MRP) includes 15% GST and does not include on-road costs. Figures will change depending on model derivative and equipment fitted. All measurements listed are based on standard specification single cab chassis vehicles. The actual dimensions may differ slightly from the values stated here. Equipment may affect the unladen weight. A vehicles' actual payload, which is the difference between the gross vehicle weight and the unladen weight, can only be determined by weighing the individual vehicle. Specifications are subject to change without notice. Fuel consumption tested in accordance with EC directive 80/1268/EC and based on NEDC procedure unless stated otherwise. The fuel consumption is measured on European specification cars and may vary depending on specification, road condition, tyres and driving behaviour. Please refer to brochure for further information. Issued 6 January 2020.

Model - Single Cab	Code	Crafter 35 103kw MWB	Crafter 35 103kw LWB	Crafter 35 130kw MWB	Crafter 35 130kw LWB
Interior & Functional Features					
Rubber floor covering in cab	5AC	•	•	•	•
Side window in passenger/load compartment, front left and right, fixed	QL7	•	•	•	•
Rear window and dimming breakaway interior rear-view mirror	ZHF	•	•	•	•
Two 12V outlets in the cab (in the dashboard) and 2 beverage holders	EU1+ 9JA	•	•	•	•
Air-conditioning (Climatic) system for front cabin with semi-automatic control and outside temperature display	ZK1	•	•	•	•
Hill Start Assist	UG1	•	•	•	•
Driver Assistance Package: Forward Collision Warning with Autonomous Emergency Braking Lane Keeping System Lane Assist Adaptive Cruise Control ACC up to 160km/h incl. speed limiter (currently not available for Cowl Panel)	ZF2	•	•	•	•
Height and reach adjustable steering column	2ZA	•	•	•	•
Multi-function steering wheel including multi-function display "Plus". Instrument cluster with display of speed, total/trip mileage, rpm, fuel gauge, and time	2ZA & 9S5 & U5A	•	•	•	•
Preparation for rear-view camera system (camera must be ordered from Parts at additional cost and fitted locally)	KA8	•	•	•	•
2 remote control folding keys	8QJ	•	•	•	•
Terminal block and preparation for function control module	IP4	•	•	•	•
Wheels and Suspension Steel wheels 6.5J x 16 in silver Spare wheel (steel wheel) with original equipment tire, tool kit, and jack Tires 205/75 R16 C113/111	F85 ZR8 Q69	•	•	•	•
Alloy wheels 6.5J x 17, in silver (Tires 235/60 R17 C117/115 R, low rolling resistance, 4 alloy wheels 6.5J x 17, in silver, Alloy wheel trims)	PR7	\$2,800	\$2,800	\$2,800	\$2,800
Disk brakes in front, 16-inch (303mm diameter)	1LA	•	•	•	•
Standard suspension system and shock absorption. McPherson suspension in front and leaf springs in rear.	1BA	•	•	•	•
Heavy-duty suspension system and shock absorption, heavy-duty stabilizers	2MG	\$600	\$600	\$600	\$600
Exterior Features Paint – Solid colours					
Paint – Metallic / Pearl Effect	-	\$2,400	\$2,400	\$2,400	\$2,400
Grey Bumper in front with painted trim panel in body colour & radiator grille unpainted with chrome moulding	2JF + 6KA	\$2,400	φ∠,400	\$2,400	φ∠,400
Trailer hitch preparation (incl. trailer stabilisation) with wiring harness, outlet, and electronic control unit	1D7	•	•	•	•
Windshield wiper intermittent control with light and rain sensor and separate daytime running lights with automatic headlamp activations	ZA3	•	•	•	•
Halogen twin lamps	8ID	•	•	•	•
LED headlamps with separate LED daytime running lights	8IT	\$2,000	\$2,000	\$2,000	\$2,000
Heat-insulating windshield made of laminated glass	4GF	•	•	•	•
Power adjustable and heated wing mirrors	6XN	•	•	•	•
Dimming breakaway interior rear-view mirror	4L2	•	•	•	•
Acoustic warning when reverse gear is engaged, de-activatable	IL2	\$500	\$500	\$500	\$500

^{*}Maximum Retail Price (MRP) includes 15% GST and does not include on-road costs. Figures will change depending on model derivative and equipment fitted. All measurements listed are based on standard specification single cab chassis vehicles. The actual dimensions may differ slightly from the values stated here. Equipment may affect the unladen weight. A vehicles' actual payload, which is the difference between the gross vehicle weight and the unladen weight, can only be determined by weighing the individual vehicle. Specifications are subject to change without notice. Fuel consumption tested in accordance with EC directive 80/1268/EC and based on NEDC procedure unless stated otherwise. The fuel consumption is measured on European specification cars and may vary depending on specification, road condition, tyres and driving behaviour. Please refer to brochure for further information. Issued 6 January 2020.

Model – Single Cab	Code	Crafter 35 103kw MWB	Crafter 35 103kw LWB	Crafter 35 130kw MWB	Crafter 35 130kw LWB
Seats and Upholstery					
Comfort seat "Plus" for driver - Backrest adjustment, Longitudinal adjustment, 4-track electrical lumbar support, 2x armrests, seat cushion for adjustment, height adjustment	3SF & 3TH	•	•	•	•
Comfort seat "Plus" for passenger	3TF	NCO	NCO	NCO	NCO
2-seater front passenger bench seat with storage compartment	3TS	•	•	•	•
Swivel seat – driver. Forces a fold-down hand brake. N/A with bench seat	3SD	\$300	\$300	\$300	\$300
Swivel seat – passenger	3TD	\$150	\$150	\$150	\$150
Seat trim covers in fabric "Austin"	DM - N0L	•	•	•	•
Only for Double Cab: 7-Seater with 4-seater bench seat in 2 nd row of seats	3UN	•	•	•	•
Multimedia Radio "Composition Media" with 8-inch touch screen, 4 speakers and 2 woofers, mobile phone interface, USB interface (capable for iPod/ iPhone/iPad), AUX-IN jack, and electric interface, illuminated glove compartment with lockable lid, Multi-function display "Plus" & App Connect	Z34, 9ZX 8RE	•	•	•	•
Navigation system "Discover Media" with 8-inch touch screen, 4 speakers and 2 woofers, mobile phone interface with WLAN, USB interface (capable for iPod/ iPhone/iPad), AUX-IN jack, and electric interface, illuminated glove compartment with lockable lid, Multi-function display "Plus" & App Connect NOTE: Available for vehicles landing Q4 2019 onward	Z44,9ZX, 77T, 8RE	\$1,000	\$1,000	\$1,000	\$1,000
Warranty and Servicing 5-year / 250,000 km mechanical warranty (whichever occurs first) & 5-year Volkswagen Roadside Assistance		•	•	•	•
12-year anti-corrosion warranty		•	•	•	•
Up to 50,000 km (or flexible up to 2 years) oil service intervals		•	•	•	•

^{*}Maximum Retail Price (MRP) includes 15% GST and does not include on-road costs. Figures will change depending on model derivative and equipment fitted. All measurements listed are based on standard specification single cab chassis vehicles. The actual dimensions may differ slightly from the values stated here. Equipment may affect the unladen weight. A vehicles' actual payload, which is the difference between the gross vehicle weight and the unladen weight, can only be determined by weighing the individual vehicle. Specifications are subject to change without notice. Fuel consumption tested in accordance with EC directive 80/1268/EC and based on NEDC procedure unless stated otherwise. The fuel consumption is measured on European specification cars and may vary depending on specification, road condition, tyres and driving behaviour. Please refer to brochure for further information. Issued 6 January 2020.

Product add-ons

3-way Tipper conversion (YOA, ZP3, VV8, YOK)

- Terminal block and function control module 1 with body builder (ABH) programming
- Rear window
- Dimming breakaway interior rear-view mirror
- Second battery with cut-off relay and battery monitoring (wet-cell battery)
- Cab protection for tipper
- Front axle reinforced (axle load 2100kg, for dual tires 2200kg)

The VW 3-Way tipper is developed and engineered to meet VW Standards by a VW Premium Partner in Germany.

The tipper has a second battery (maintenance free) and a cut-off relay, which allows for tipping without ignition on (no influence on the main vehicle battery). The tray is made of aluminum and the frame is high quality welded and completed in a hot-dip galvanized finished. The floor of the tray has special surface coating. There are 6 lashing rings in the tray with a maximum force for load restraint of 400kg with a

minimum angle of 30 degrees. Loading is possible from both sides and the rear as all 3 tray-sides fold down. The electric and hydraulic installation is waterproof and done under German Quality Standards.

The tipping force is generated by a BOSCH Rexroth hydraulic pump. The hydraulic unit can lift the payload, which is defined by the model.

The tipper is operated by remote control in the driver's cab and is connected to a 1.5m cable allowing use outside the cab, and can be fixed by two magnets. The tipper has a maximum angle of 50 degrees, where it will automatically stop. For safety reasons, a sound is generated after reaching 30 degrees.

The standard tipping function is rear tipping. Both bolts have to be fixed in the rear frame to allow rear tipping. For tipping on the side, one bolt has to be changed to the front left or right side in order to fix the side tray and allow the sideways tipping.







\$17,990 (Single Cab LWB)

\$15,490 (Single Cab MWB, Double Cab LWB)

*Maximum Retail Price (MRP) includes 15% GST and does not include on-road costs. Figures will change depending on model derivative and equipment fitted. All measurements listed are based on standard specification single cab chassis vehicles. The actual dimensions may differ slightly from the values stated here. Equipment may affect the unladen weight. A vehicles' actual payload, which is the difference between the gross vehicle weight and the unladen weight, can only be determined by weighing the individual vehicle. Specifications are subject to change without notice. Fuel consumption tested in accordance with EC directive 80/1268/EC and based on NEDC procedure unless stated otherwise. The fuel consumption is measured on European specification cars and may vary depending on specification, road condition, tyres and driving behaviour. Please refer to brochure for further information. Issued 6 January 2020.

Tarpaulin and Frame

The robust frame complete with boards and a high-quality tarpaulin is available in various heights and various colours. A translucent section integrated in the tarpaulin ensures that there is enough light to get your bearings on the load platform. You can decide whether the various parts are assembled direct or supplied together with the vehicle. Listed below are the tarpaulin options available:

Style

- YTA Low tarpaulin and roof bow height on the edge: 1,440 mm, height in the center: 1,490 mm
- YTB High tarpaulin and roof bow height on the edge: 1,840 mm, height in the center: 1,890 mm

Colours

- YT1 Grey
- YT2 Dark Orange similar to RAL 2011
- YT3 Pure White similar to RAL 9010
- YT4 White Aluminium similar to RAL 9006
- YT5 Ultramarine Blue similar to RAL 5002
- YT6 Red similar to RAL 3000



\$3,500

(Single Cab LWB)

\$3,400

(Single Cab MWB, Double Cab LWB)

\$3,200

(Double Cab MWB)

*Pictures based on previous Crafter *Forces selection of appropriate tray option

^{*}Maximum Retail Price (MRP) includes 15% GST and does not include on-road costs. Figures will change depending on model derivative and equipment fitted. All measurements listed are based on standard specification single cab chassis vehicles. The actual dimensions may differ slightly from the values stated here. Equipment may affect the unladen weight. A vehicles' actual payload, which is the difference between the gross vehicle weight and the unladen weight, can only be determined by weighing the individual vehicle. Specifications are subject to change without notice. Fuel consumption tested in accordance with EC directive 80/1268/EC and based on NEDC procedure unless stated otherwise. The fuel consumption is measured on European specification cars and may vary depending on specification, road condition, tyres and driving behaviour. Please refer to brochure for further information. Issued 6 January 2020.

YBD - Aluminium storage box

The **aluminium storage box**, which is bolted to the platform, offers 640L capacity and is designed for 200kg load capacity. A gas pressure spring ensures an automatic opening and fixing of the lid. The storage box on platform is lockable and located at the front of the tray.



\$1,790

*Forces selection of appropriate tray option

YBF - Ladder Carrier

The **ladder carrier** is painted in front and rear and includes a front cab guard. The hot-galvanized frame is attached to the front of the tray and is used for the safe transport of ladders and other objects and tools. Additionally, a ladder support is also included for the rear end of the tray. Its crossbeam can be fixed in steps of 115 mm at three different heights.



\$1,590

*Forces selection of appropriate tray option

*Maximum Retail Price (MRP) includes 15% GST and does not include on-road costs. Figures will change depending on model derivative and equipment fitted. All measurements listed are based on standard specification single cab chassis vehicles. The actual dimensions may differ slightly from the values stated here. Equipment may affect the unladen weight. A vehicles' actual payload, which is the difference between the gross vehicle weight and the unladen weight, can only be determined by weighing the individual vehicle. Specifications are subject to change without notice. Fuel consumption tested in accordance with EC directive 80/1268/EC and based on NEDC procedure unless stated otherwise. The fuel consumption is measured on European specification cars and may vary depending on specification, road condition, tyres and driving behaviour. Please refer to brochure for further information. Issued 6 January 2020.



Model - Single Cab	Code	Crafter 50 130kw MWB	Crafter 50 130kw LWB	Crafter 50 130kw ELWB
Maximum Retail Price – 8-Speed Automatic		\$78,000 SZBD8D	\$80,000 SZCD8D	\$82,500 SZDD8D
Double Cab	H/I	\$5,500	\$5,500	-
Cowl Panel	O/P/Q	-	NCO	-
GVM Increase 5,500kg → Crafter 55 (increase payload by approx. 500kg)		\$5,000	\$5,000	\$5,000
Super Single Tire	Т	\$1,500	\$1,500	\$1,500
Aluminium Dropside Tray with multi layered marine birch plywood – Single Cab Aluminium Dropside Tray with multi layered marine birch plywood – Double Cab	ZP1 ZP1	\$4,500 \$3,500	\$5,500 \$4,500	-
Technical Data				
Power (kW) @ rpm		130 @ 3,600	130 @ 3,600	130 @ 3,600
Torque (Nm) @ rpm		410 @ 1,500 - 2,000	410 @ 1,500 - 2,000	410 @ 1,500 - 2,000
Engine Displacement		1,968cc	1,968cc	1,968cc
Cylinders		Four	Four	Four
Fuel Type		Diesel	Diesel	Diesel
Fuel Injection system – Common rail direct injection		•	•	•
Induction system		Twin Turbo	Twin Turbo	Twin Turbo
Fuel tank volume in L / Ad Blue tank in L	0M0	75 / 18	75 / 18	75 / 18
Emission Standard		Euro VI	Euro VI	Euro VI
Ad Blue and Start Stop System		•	•	•
Alternator, max charging current (A)	8GV	180A	180A	180A
Drivetrain		Rear Wheel Drive	Rear Wheel Drive	Rear Wheel Drive
Fuel Consumption (L/100km)				
Urban* / Extra-urban* / Combined* (Auto)		11.3/7.4/8.8	11.3/7.4/8.8	11.3/7.4/8.8
Vehicle Weights and Dimensions*				
Unladen weight (kg)*		2,159	2,202	2,217
Payload (kg)* - Auto		2,841	2,798	2,783
Gross Vehicle Mass (kg)*		5,000	5,000	5,000
Axle load limit – front / rear (kg)* - Crafter 50 – Twin Tire		2,200/3500	2,200/3500	2,200/3500
Axle load limit – front / rear (kg)* - Crafter 55 – Twin Tire		2,200/4,000	2,200/4,000	2,200/4,000
Gross Train Mass (kg) 12% gradient		8,000	8,000	8,000
Trailer weight braked 12% gradient / unbraked - Crafter 50 & 55		3,500 / 750	3,500 / 750	3,500 / 750
Down ball load in kg*		140	140	140
Driver and front passenger airbag with front passenger airbag de-activation	4UF	•	•	•
Hill Start Assist	UG1	•	•	•

^{*}Maximum Retail Price (MRP) includes 15% GST and does not include on-road costs. Figures will change depending on model derivative and equipment fitted. Please refer to brochure for further details. Cover page is showing European Specification with NZ Options fitted. All measurements listed are based on standard specification vehicles. The actual dimensions may differ slightly from the values stated here. Equipment may affect the unladen weight. A vehicle's actual payload, which is the difference between the gross vehicle weight and the unladen weight, can only be determined by weighing the individual vehicle. Specifications are subject to change without notice. Fuel consumption tested in accordance with EC directive 1999/94/EC and based on NEDC procedure unless stated. The fuel consumption is measured on European specification cars and may vary depending on specification, road condition, tyres and driving behaviour, fuel consumption figures based on Single Cab without tray. Please refer to brochure for further information. Issued 6 January 2020.

Model - Single Cab	Code	Crafter 50 130kw MWB	Crafter 50 130kw LWB	Crafter 50 130kw ELWB
Driver Assistance Package:		2	2002	22113
 Forward Collision Warning with Autonomous Emergency Braking Lane Keeping System Lane Assist Adaptive Cruise Control ACC up to 160km/h incl. speed limiter (currently not available for Cowl Panel Version) 	ZF2	•	•	•
Electronic Stability Control (ESP) and anti-lock brake system (ABS)	1AS	•	•	•
Central locking system with safe securing and radio remote control	412	•	•	•
Warning buzzer and light for driver seat belt not fastened	9P1	•	•	•
2 remote control folding keys	8QJ	•	•	•
Height and reach adjustable steering column	2ZA	•	•	
neight and reach adjustable steering column	2ZA &	.	<u> </u>	•
Multi-function steering wheel including multi-function display "Plus". Instrument cluster with display of speed, total/trip mileage, rpm, fuel gauge, and time	9S5 & U5A	•	•	•
Interior Features				
Rubber floor covering in cab	5AC	•	•	•
Side window in passenger/load compartment, front left and right, fixed (Double Cab)	QL7	•	•	•
Rear window and dimming breakaway interior rear-view mirror	ZHF	•	•	•
Two 12V outlets in the cab (in the dashboard) and 2 beverage holders	EU1+ 9JA	•	•	•
Air-conditioning (Climatic) system for front cabin with semi-automatic control and outside temperature display	ZK1	•	•	•
Preparation for rear-view camera system (camera must be ordered from Parts at additional cost and fitted locally)	KA8	•	•	•
Overhead storage compartment with two 1-DIN slots and reading light	QE4	TBC	TBC	TBC
Wheels and Suspension	F05			
6x Steel wheels 5.5J x 16 in silver (dual tires in rear)	F85	•	•	•
Spare wheel (steel wheel) with original equipment tire, tool kit, and jack	ZR8	•	•	•
Tires 205/75 R16 C113/111	Q69	•	•	•
Disc brakes in front - 16-inch Crafter 50, 17-inch on Crafter 55	1LA	•	•	•
Standard suspension system and shock absorption. McPherson suspension in front and 3-layer leaf springs in rear for twin tires.	1BA	•	•	•
Heavy-duty suspension system and shock absorption with heavy-duty stabilisers	2MG	\$700	\$700	\$700
Exterior Features				
Paint – Solid colours		•	•	•
Paint – Metallic / Pearl Effect		\$2,400	\$2,400	\$2.400
Grey Bumper in front with painted trim panel in body colour & radiator grille unpainted with chrome moulding	2JF+6KA	Φ2,400	Φ2,400	φ2,400
Trailer hitch preparation (incl. trailer stabilisation) with wiring harness, outlet, and electronic control unit	1D7	•	•	•
Windshield wiper intermittent control with light and rain sensor and separate daytime running lights with automatic		•	•	•
headlamp activations	ZA3	•	•	•
Halogen twin lamps	8ID	•	•	•
LED headlamps with separate LED daytime running lights	8IT	\$2,000	\$2,000	\$2,000
Heat-insulating windshield made of laminated glass	4GF	•	•	•
Power adjustable and heated wing mirrors	6XN	•	•	•

^{*}Maximum Retail Price (MRP) includes 15% GST and does not include on-road costs. Figures will change depending on model derivative and equipment fitted. Please refer to brochure for further details. Cover page is showing European Specification with NZ Options fitted. All measurements listed are based on standard specification vehicles. The actual dimensions may differ slightly from the values stated here. Equipment may affect the unladen weight. A vehicle's actual payload, which is the difference between the gross vehicle weight and the unladen weight, can only be determined by weighing the individual vehicle. Specifications are subject to change without notice. Fuel consumption tested in accordance with EC directive 1999/94/EC and based on NEDC procedure unless stated. The fuel consumption is measured on European specification cars and may vary depending on specification, road condition, tyres and driving behaviour, fuel consumption figures based on Single Cab without tray. Please refer to brochure for further information. Issued 6 January 2020.

Model – Single Cab	Code	Crafter 50 130kw MWB	Crafter 50 130kw LWB	Crafter 50 130kw ELWB
Exterior mirrors w/ brace (registration possible with bodywork width of 2,160mm) - forces manual adjustable non-heated mirrors	ZB2	\$150	\$150	\$150
Acoustic warning when reverse gear is engaged, de-activatable	IL2	\$500	\$500	\$500
Terminal block and preparation for function control module	IP4	•	•	•
Seats and Upholstery				
Comfort seat "Plus" for driver (Backrest adjustment, Longitudinal adjustment, 4-track electrical lumbar support, 2x armrests, seat cushion for adjustment, height adjustment)	3SF & 3TH	•	•	•
Comfort seat "Plus" for passenger	3TF	NCO	NCO	NCO
2-seater front passenger bench seat with storage compartment	3TS	•	•	•
Swivel seat – driver. Forces a fold-down hand brake. N/A with bench seat	3SD	\$300	\$300	\$300
Swivel seat – passenger	3TD	\$150	\$150	\$150
Seat trim covers in fabric "Austin"	DM - N0L	•	•	•
Only for Double Cab: 7-Seater with 4-seater bench seat in 2 nd row of seats	3UN	•	•	•
Multimedia Radio "Composition Media" with 8-inch touch screen, 4 speakers and 2 woofers, mobile phone interface, USB interface (capable for iPod/ iPhone/iPad), AUX-IN jack, and electric interface, illuminated glove compartment with lockable lid, Multi-function display "Plus" & App Connect	Z34, 9ZX 8RE	•	•	•
Navigation system "Discover Media" with 8-inch touch screen, 4 speakers and 2 woofers, mobile phone interface with WLAN, USB interface (capable for iPod/ iPhone/iPad), AUX-IN jack, and electric interface, illuminated glove compartment with lockable lid, Multi-function display "Plus" & App Connect NOTE: Available for vehicles landing Q4 2019 onward	Z44,9ZX, 77T, 8RE	\$1,000	\$1,000	\$1,000
Warranty and Servicing				
5-year / 250,000 km mechanical warranty (whichever occurs first) & 5-year Volkswagen Roadside Assistance		•	•	•
12-year anti-corrosion warranty		•	•	•
Up to 50,000 km (or flexible up to 2 years) oil service intervals		•	•	•

^{*}Maximum Retail Price (MRP) includes 15% GST and does not include on-road costs. Figures will change depending on model derivative and equipment fitted. Please refer to brochure for further details. Cover page is showing European Specification with NZ Options fitted. All measurements listed are based on standard specification vehicles. The actual dimensions may differ slightly from the values stated here. Equipment may affect the unladen weight. A vehicle's actual payload, which is the difference between the gross vehicle weight and the unladen weight, can only be determined by weighing the individual vehicle. Specifications are subject to change without notice. Fuel consumption tested in accordance with EC directive 1999/94/EC and based on NEDC procedure unless stated. The fuel consumption is measured on European specification cars and may vary depending on specification, road condition, tyres and driving behaviour, fuel consumption figures based on Single Cab without tray. Please refer to brochure for further information. Issued 6 January 2020.

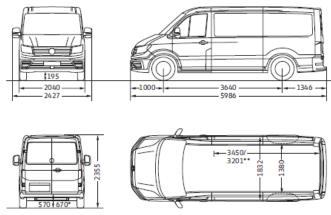


Model	Code	Crafter 30 103kW MWB Runner	Crafter 35 103kW MWB	Crafter 35 103kW LWB	Crafter 35 103kW ELWB	Crafter 35 130kW MWB	Crafter 35 130kW LWB	Crafter 35 130kW ELWB
Maximum Retail Price – 8-Speed Automatic		\$65,000 SYBA4B	\$72,500 SYBB4B	\$76,500 SYCB4B	\$79,000 SYDB4B	\$76,500 SYBB8B	\$80,500 SYCB8B	\$83,000 SYDB8B
Maximum Retail Price – 8-Speed Automatic 4MOTION		-	-	-	-	\$84,000 SYBB8Z	\$88,000 SYCB8Z	\$90,500 SYDB8Z
Manual Transmission (Indent Order Only)		-\$4,000	-\$4,000	-\$4,000	-\$4,000	-\$4,000	-\$4,000	-\$4,000
High Roof	3R2	•	•	•	•	•	•	•
Normal Roof	3R0	-\$2,200	-\$2,200	-	-	-\$2,200	-	-
Super High Roof (in white only)	ZD3	-	-	\$4000	\$4000	-	\$4000	\$4000
Technical Data								
Power (kW)		103 @	103 @	103 @	103 @	130 @	130 @	130 @
@ rpm		3,500	3,500	3,500	3,500	3,600	3,600	3,600
Torque (Nm)		340 @	340 @	340 @	340 @	410 @	410 @	410 @
@ rpm		1,500 - 2,250	1,500 - 2,250	1,500 - 2,250	1,500 - 2,250	1,500 - 2,000	1,500 - 2,000	1,500 - 2,000
Engine Displacement		1,968cc	1,968cc	1,968cc	1,968cc	1,968cc	1,968cc	1,968cc
Cylinders		Four	Four	Four	Four	Four	Four	Four
Fuel Type		Diesel	Diesel	Diesel	Diesel	Diesel	Diesel	Diesel
Fuel Injection system – Common rail direct injection		•	•	•	•	•	•	•
Induction system		Turbo	Turbo	Turbo	Turbo	Twin Turbo	Twin Turbo	Twin Turbo
Fuel tank volume in L	ОМО	75	75	75	75	75	75	75
Emission Standard - Auto		EU 6	EU 6	EU 6	EU 6	EU 6	EU 6	EU 6
Alternator, max charging current (A)	8GV	180A	180A	180A	180A	180A	180A	180A
Fuel Consumption (L/100km)								
Urban* - EU6		8.0	8.0	8.3	8.1	8.9	8.9	8.9
Extra-urban* - EU6		7.2	7.2	7.4	7.4	7.2	7.4	7.4
Combined* - EU6		7.5	7.5	7.7	7.7	7.8	8.0	8.0
Vehicle Weights and Dimensions*								
Unladen weight (kg)*		2,187	2,270	2,378	2,447	2,279	2,393	2,462
Payload (kg)*		813	1,230	1,122	1,053	1,221	1,107	1,038

*Maximum Retail Price (MRP) includes 15% GST and does not include on-road costs. Figures will change depending on model derivative and equipment fitted. All measurements listed are based on standard specification vehicles. The actual dimensions may differ slightly from the values stated here. Equipment may affect the unladen weight. A vehicles' actual payload, which is the difference between the gross vehicle weight and the unladen weight, can only be determined by weighing the individual vehicle. Specifications are subject to change without notice. Fuel consumption tested in accordance with EC directive 80/1268/EC & NEDC procedure unless stated otherwise. The fuel consumption is measured on European specification cars and may vary depending on specification, road condition, tyres and driving behaviour. Please refer to brochure for further information. Issued 6 January 2020.

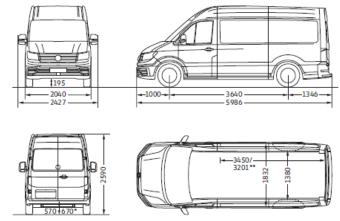
Model	Code	Crafter 30 103kW MWB Runner	Crafter 35 103kW MWB	Crafter 35 103kW LWB	Crafter 35 103kW ELWB	Crafter 35 130kW MWB	Crafter 35 130kW LWB	Crafter 35 130kW ELWB
Gross Vehicle Mass (kg)*		3,000	3,500	3,500	3,500	3,500	3,500	3,500
Axle load limit – front / rear (kg)*		1,800 / 2,100	1,800 / 2,100	1,800 / 2,100	1,800 / 2,100	1,800 / 2,100	1,800 / 2,100	1,800 / 2,100
Gross Train Mass (kg) 12% gradient		6,000	6,000	6,000	6,000	6,000	6,000	6,000
Trailer weight braked 12% gradient / unbraked		3,000/750	3,000/750	3,000/750	3,000/750	3,000/750	3,000/750	3,000/750
Trailer nose weight in kg*		120	120	120	120	120	120	120
Roof load limit in kg*		150	150	150	150	150	150	150
GVM increase 3880kg → Crafter 38.8	1UV	-	\$4,000	\$4,000	\$4,000	\$4,000	\$4,000	\$4,000
GVM increase 4000kg → Crafter 40	1UD	-	-	\$5,000	\$5,000	-	\$5,000	\$5,000

Medium Wheel Base (Normal Roof)



^{*}This value applies for 4 MOTION all-wheel drive.

Medium Wheel Base (High Roof)



^{*}This value applies for 4MOTION all-wheel drive.

^{**}Load compartment length, max. (at floor level)/load compartment length, min.

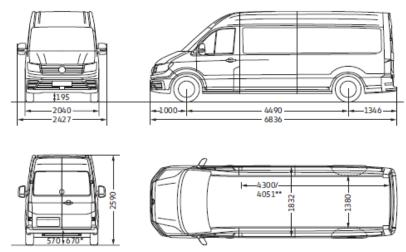
load compartment, height (mm), with front-wheel drive/4MOTION all-wheel drive	1,726/1,626	load compartment, height (mm), with front-wheel drive/4MOTION all-wheel drive	1,961/1,861
load compartment, volume (m³), with front-wheel drive/4MOTION all-wheel drive	9.9/9.3	load compartment, volume (m³), with front-wheel drive/4MOTION all-wheel drive	11.3/10.7
lateral sliding door, width x height (mm):		lateral sliding door, width x height (mm):	
- with front-wheel drive	1,311 x 1,587	- with front-wheel drive	1,311 x 1,822
- with 4MOTION all-wheel drive	1,311 x 1,487	- with 4MOTION all-wheel drive	1,311 x 1,722
rear wing doors, width x height (mm):		rear wing doors, width x height (mm):	
- with front-wheel drive	1,552 x 1,605	- with front-wheel drive	1,552 x 1,840
- with 4MOTION all-wheel drive	1,552 x 1,505	- with 4MOTION all-wheel drive	1,552 x 1,740

^{*}Maximum Retail Price (MRP) includes 15% GST and does not include on-road costs. Figures will change depending on model derivative and equipment fitted. All measurements listed are based on standard specification vehicles. The actual dimensions may differ slightly from the values stated here. Equipment may affect the unladen weight. A vehicles' actual payload, which is the difference between the gross vehicle weight and the unladen weight, can only be determined by weighing the individual vehicle. Specifications are subject to change without notice. Fuel consumption tested in accordance with EC directive 80/1268/EC & NEDC procedure unless stated otherwise. The fuel consumption is measured on European specification cars and may vary depending on specification, road condition, tyres and driving behaviour. Please refer to brochure for further information. Issued 6 January 2020.

^{**}Load compartment length, max. (at floor level)/load compartment length, min.

Crafter 30 Crafter 35 Crafter 35 Crafter 35 Crafter 35 Crafter 35 Crafter 35 103kW 103kW 103kW 103kW 130kW 130kW 130kW Model Code **MWB MWB** Runner LWB **ELWB MWB** LWB **ELWB**

Long Wheel Base (High Roof)



^{*}This value applies for 4MOTION all-wheel drive and rear-wheel drive.

1195 2040 2427 4300/ 4051**

Extra Long Wheelbase (Super High Roof)

^{**}Load compartment length, max. (at floor level)/load compartment length, min.

load compartment, height (mm),		load compartment, height (mm),	
with front-wheel drive/4MOTION all-wheel drive/rear-wheel drive	1,961/1,861/1,861	with front-wheel drive/4MOTION all-wheel drive	2,189/2,089
load compartment, volume (m³),		load compartment, volume (m³),	
with front-wheel drive/4MOTION all-wheel drive/rear-wheel drive	14.4/13.6/13.6	with front-wheel drive/4MOTION all-wheel drive	16.1/15.3
lateral sliding door, width x height (mm):		lateral sliding door, width x height (mm):	
- with front-wheel drive	1,311 x 1,822	- with front-wheel drive	1,311 x 1,822
- with 4MOTION all-wheel drive and rear-wheel drive	1,311 x 1,722	- with 4MOTION all-wheel drive	1,311 x 1,722
rear wing doors, width x height (mm):		rear wing doors, width x height (mm):	
- with front-wheel drive	1,552 x 1,840	- with front-wheel drive	1,552 x 1,840
- with 4MOTION all-wheel drive and rear-wheel drive	1,552 x 1,740	- with 4MOTION all-wheel drive	1,552 x 1,740

^{**}Load compartment length, max. (at floor level)/load compartment length, min.

^{*}This value applies for 4MOTION all-wheel drive.

^{*}Maximum Retail Price (MRP) includes 15% GST and does not include on-road costs. Figures will change depending on model derivative and equipment fitted. All measurements listed are based on standard specification vehicles. The actual dimensions may differ slightly from the values stated here. Equipment may affect the unladen weight. A vehicles' actual payload, which is the difference between the gross vehicle weight and the unladen weight, can only be determined by weighing the individual vehicle. Specifications are subject to change without notice. Fuel consumption tested in accordance with EC directive 80/1268/EC & NEDC procedure unless stated otherwise. The fuel consumption is measured on European specification cars and may vary depending on specification, road condition, tyres and driving behaviour. Please refer to brochure for further information. Issued 6 January 2020.

Model	Code	Crafter 30 103kW	Crafter 35 103kW MWB	Crafter 35 103kW LWB	Crafter 35 103kW	Crafter 35 130kW	Crafter 35 130kW	Crafter 35 130kW
		MWB Runner	IIIIVD	LWB	ELWB	MWB	LWB	ELWB
Load Compartment								
Without floor covering in passenger/load compartment, with covering for locking mechanism on tailgate/rear wing doors	5BA	•	•	•	•	•	•	•
Wooden floor covering in load compartment, with loading edge	5BD	\$1,000	\$1,000	\$1,000	\$1,000	\$1,000	\$1,000	\$1,000
Universal floor covering with lashing rings longitudinal lashing rails	YDA	\$2,000	\$2,000	\$2,000	\$2,000	\$2,000	\$2,000	\$2,000
Rear side trim panel in passenger/load compartment made of medium-height hardboard	5DB	•	•	•	•	•	•	•
Rear side trim panel in load compartment made of plywood, extending up to the roof frame	5DU	\$700	\$700	\$700	\$700	\$700	\$700	\$700
Without rear side trim panel passenger load compartment	5DA	NCO	NCO	NCO	NCO	NCO	NCO	NCO
Cargo area partition with fixed window	3CG	•	•	•	•	•	•	•
Cargo area partition – removal of partition (Forces: Child safety lock in load compartment, Without grab handle on B-pillar in load/passenger compartment)	ZT0	NCO	NCO	NCO	NCO	NCO	NCO	NCO
Lashing rings for load restraint	6B1	10x	10x	12x	14x	10x	12x	14x
Closed side panel in load compartment, rear, left and right	4FA & 4JA	•	•	•	•	•	•	•
Closed side panel in load compartment, front, left and right	4DA & 4EA	•	•	•	•	•	•	•
Closed side panel in load compartment, centre, left and right	6VA & 6WA	•	•	•	•	•	•	•
Side window in passenger/load compartment, front left and right, fixed	4DE & 4EE	\$600	\$600	\$600	\$600	\$600	\$600	\$600
Sliding door, left and right	5Q2 & 5R2	•	•	•	•	•	•	•
Rear wing doors with windows aperture	ZHF	•	•	•	•	•	•	•
Hinges for rear wing doors with increased opening angle (max. 270°)	5V4	•	•	•	•	•	•	•
Heated Rear Windows	4HH	•	•	•	•	•	•	•
Step in rear, extending over full width (forces side marker lamps, removes 1D7, 1D8; incompatible with local tow bar)	QT4	\$300	\$300	\$300	\$300	\$300	\$300	\$300
Step in rear, extending over half width (forces 1D8 – trailer hitch preparation, incompatible with local tow bar)	QT9	\$200	\$200	\$200	\$200	\$200	\$200	\$200
Safety and Security								
3-point automatic seat belts, height-adjustable with electric seat-belt tensioners in front	3QN	•	•	•	•	•	•	•
Driver and front passenger airbag with front passenger airbag deactivation	4UF	•	•	•	•	•	•	•
Side and Curtain Airbag for driver and front passenger (Note: Not Available with Super High Roof)	4X3	\$1,800	\$1,800	\$1,800	\$1,800	\$1,800	\$1,800	\$1,800
Electronic Stability Control (ESP) and anti-lock brake system (ABS)	1AS	•	•	•	•	•	•	•
Central locking system with safe securing and radio remote control	412	•	•	•	•	•	•	•
Electronic vehicle immobilisation device (transponder)	7AA	•	•	•	•	•	•	•
Forward Collision Warning Front Assist with Emergency Braking	6K2	\$450	•	•	•	•	•	•
Lane change system side assist with Blind Spot Monitor, electric folding mirrors and park distance control in front and rear with active side protection and rear traffic alert	ZSA	\$1200	•	•	•	•	•	•

^{*}Maximum Retail Price (MRP) includes 15% GST and does not include on-road costs. Figures will change depending on model derivative and equipment fitted. All measurements listed are based on standard specification vehicles. The actual dimensions may differ slightly from the values stated here. Equipment may affect the unladen weight. A vehicles' actual payload, which is the difference between the gross vehicle weight and the unladen weight, can only be determined by weighing the individual vehicle. Specifications are subject to change without notice. Fuel consumption tested in accordance with EC directive 80/1268/EC & NEDC procedure unless stated otherwise. The fuel consumption is measured on European specification cars and may vary depending on specification, road condition, tyres and driving behaviour. Please refer to brochure for further information. Issued 6 January 2020.

Model	Code	Crafter 30 103kW MWB Runner	Crafter 35 103kW MWB	Crafter 35 103kW LWB	Crafter 35 103kW ELWB	Crafter 35 130kW MWB	Crafter 35 130kW LWB	Crafter 35 130kW ELWB
Cruise control system incl. speed limiter	8T6	•	•	•	•	•	•	•
Adaptive Cruise Control ACC up to 160 km/h, incl. speed limiter	8T8	\$1,250	\$1,250	\$1,250	\$1,250	\$1,250	\$1,250	\$1,250
Hill Start Assist	UG1	•	•	•	•	•	•	•
Park distance control in front and rear with active side protection	9X0	•	•	•	•	•	•	•
Trailer manoeuvring system Trailer Assist, Park Assist, and park distance control with active side protection & Removable and lockable trailer hitch (incl. trailer stabilisation)	9X3 & 1D2	\$4,200	\$4,200	\$4,200	\$4,200	\$4,200	\$4,200	\$4,200
Warning buzzer and light for driver seat belt not fastened	9P1	•	•	•	•	•	•	•
Side Wind compensation	KJ1	•	•	•	•	•	•	•
Electromechanical Power Steering	***	•	•	•	•	•	•	•
Autonomous Post Collision Braking	***	•	•	•	•	•	•	•
2 remote control folding keys	8QJ	•	•	•	•	•	•	•
Wheels and Suspension								
Steel wheels 6.5J x 16 in silver	F85	•	•	•	•	•	•	•
Spare wheel (steel wheel) with original equipment tire, tool kit, and jack	ZR8	•	•	•	•	•	•	•
Tires 205/75 R16 C113/111	Q69	•	•	•	•	•	•	•
Disk brakes in front, 16-inch (480 mm diameter)	1LA	•	•	•	•	•	•	•
Mud Flaps in front and rear	6N2	•	•	•	•	•	•	•
Standard suspension system and shock absorption.	1BA	•	•	•	•	•	•	•
Heavy-duty suspension system and shock absorption, heavy-duty stabilizers	2MG	\$600	\$600	\$600	\$600	\$600	\$600	\$600
Exterior Features								
Paint – Solid colours		•	•	•	•	•	•	•
Metallic / Pearl Effect Paint	-	\$2,600	\$2,600	\$2,600	\$2,600	\$2,600	\$2,600	\$2,600
Grey Bumper in front with painted trim panel in body colour, radiator grille unpainted with chrome moulding	2JF + 6KA	•	•	•	•	•	•	•
Trailer hitch preparation (incl. trailer stabilisation) with wiring harness, outlet, and electronic control unit. (Note: Not Available on ELWB with GVM upgrade to Crafter 38 or 40)	1D7	•	•	•	•	•	•	•
Trailer hitch preparation (incl. trailer stabilisation) with wiring harness, outlet, electronic control unit and towing bracket. (Note: Not Available on ELWB with GVM upgrade to Crafter 38 or 40)	1D8	\$650	\$650	\$650	\$650	\$650	\$650	\$650
Windshield wiper intermittent control with light and rain sensor and separate daytime running lights with automatic headlamp activations.	ZA3	\$500	•	•	•	•	•	•
Halogen twin lamps	8ID	•	•	•	•	•	•	•
LED Headlights & Daytime Running Lights	8IT	\$2,000	\$2,000	\$2,000	\$2,000	\$2,000	\$2,000	\$2,000
Heat-insulating windshield made of laminated glass	4GF	•	•	•	•	•	•	•
Side marker lamps	8F1	\$180	•	•	•	•	•	•
Exterior mirrors, power-adjustable and heated	6XN	•	-	-	-	-	-	-
Exterior mirrors, power-adjustable, heated and electric folding	6XP	-	•	•	•	•	•	•

^{*}Maximum Retail Price (MRP) includes 15% GST and does not include on-road costs. Figures will change depending on model derivative and equipment fitted. All measurements listed are based on standard specification vehicles. The actual dimensions may differ slightly from the values stated here. Equipment may affect the unladen weight. A vehicles' actual payload, which is the difference between the gross vehicle weight and the unladen weight, can only be determined by weighing the individual vehicle. Specifications are subject to change without notice. Fuel consumption tested in accordance with EC directive 80/1268/EC & NEDC procedure unless stated otherwise. The fuel consumption is measured on European specification cars and may vary depending on specification, road condition, tyres and driving behaviour. Please refer to brochure for further information. Issued 6 January 2020.

Model	Code	Crafter 30 103kW MWB Runner	Crafter 35 103kW MWB	Crafter 35 103kW LWB	Crafter 35 103kW ELWB	Crafter 35 130kW MWB	Crafter 35 130kW LWB	Crafter 35 130kW ELWB
Dimming breakaway interior rear-view mirror	4L2	•	•	•	•	•	•	•
Acoustic warning when reverse gear is engaged, de-activatable	IL2	\$500	\$500	\$500	\$500	\$500	\$500	\$500
Interior Features								
2 Standard interior lights in passenger / load compartment	9CC	•	•	•	•	•	•	•
Load compartment lighting: 4 LED spots	9CW	\$300	\$300	\$300	\$300	\$300	\$300	\$300
Two 12V outlets in the cab (in the dashboard) and 2 beverage holders	EU1 & 9JA	•	•	•	•	•	•	•
Two 12V outlets in cab/load compartment (one at the C- and 1 at the D-pillar)	7B3	\$100	\$100	\$100	\$100	\$100	\$100	\$100
Interior sound insulation measures, PLUS	3W3	•	•	•	•	•	•	•
Storage compartment over cab	QE4	\$300	•	•	•	•	•	•
Storage compartment over cab, accessible from load compartment	7N4	\$300	\$300	\$300	\$300	\$300	\$300	\$300
Rubber floor covering in cab	5AC	•	•	•	•	•	•	•
Air-conditioning (Climatic) system for front cabin with semi-automatic control and outside temperature display	ZK1	•	•	•	•	•	•	•
Height and reach adjustable steering column	2ZA	•	•	•	•	•	•	•
Multi-function steering wheel including multi-function display "Plus". Instrument cluster with display of speed, total/trip mileage, rpm, fuel gauge, and time	2ZA & 9S5 & U5A	•	•	•	•	•	•	•
Rear view camera system	KA1	•	•	•	•	•	•	•
Terminal block and preparation for function control module	IP4	•	•	•	•	•	•	•
Seats and Upholstery Comfort seat for driver (Backrest adjustment, Longitudinal adjustment, 2 – track lumbar support, 1x	3SE	•	-	-	-	-	-	-
inside armrest, seat cushion for adjustment, height adjustment) Comfort seat "Plus" for driver (Backrest adjustment, Longitudinal adjustment, 4 – track electrical	3SF	\$500	•	•	•	•	•	•
lumbar support, 2x armrests, seat cushion for adjustment, height adjustment)	0.75	# 500	NOO	Noo	NOO	NOO	NOO	NOO
Comfort seat "Plus" for passenger	3TF 3TS	\$500	NCO	NCO	NCO	NCO	NCO	NCO
2-seater front passenger bench seat with storage compartment Swivel seat – driver. Forces a fold-down hand brake. N/A with bench seat	31S 3SD	• •	\$300	●	●	\$300		\$300
	35D 3TD	\$600		\$300 \$150	\$300	\$150	\$300 \$150	\$150
Swivel seat – passenger	DM - NOL	\$150	\$150	\$150	\$150	\$150		\$150
Seat trim covers in fabric "Austin"	DIVI - INUL	•	•	•	•	•	•	•
Multimedia Radio "Composition Media" with 8-inch touch screen, 4 speakers and 2 woofers, mobile phone interface, USB interface (compatible with iPod/ iPhone/iPad), AUX-IN jack, and electric interface, illuminated glove compartment with lockable lid, Multi-function display "Plus" + App Connect	Z34, 9ZX 8RE	•	•	•	•	•	•	•
Navigation system "Discover Media" with 8-inch touch screen, 4 speakers and 2 woofers, mobile phone interface with WLAN, USB interface (compatible with iPod/ iPhone/iPad), AUX-IN jack, and electric interface, illuminated glove compartment with lockable lid, Multi-function display "Plus" + App Connect NOTE: Available for vehicles landing Q4 2019 onward	Z44,9ZX, 77T, 8RE	\$1,000	\$1,000	\$1,000	\$1,000	\$1,000	\$1,000	\$1,000

^{*}Maximum Retail Price (MRP) includes 15% GST and does not include on-road costs. Figures will change depending on model derivative and equipment fitted. All measurements listed are based on standard specification vehicles. The actual dimensions may differ slightly from the values stated here. Equipment may affect the unladen weight. A vehicles' actual payload, which is the difference between the gross vehicle weight and the unladen weight, can only be determined by weighing the individual vehicle. Specifications are subject to change without notice. Fuel consumption tested in accordance with EC directive 80/1268/EC & NEDC procedure unless stated otherwise. The fuel consumption is measured on European specification cars and may vary depending on specification, road condition, tyres and driving behaviour. Please refer to brochure for further information. Issued 6 January 2020.

Model	Code	Crafter 30 103kW MWB Runner	Crafter 35 103kW MWB	Crafter 35 103kW LWB	Crafter 35 103kW ELWB	Crafter 35 130kW MWB	Crafter 35 130kW LWB	Crafter 35 130kW ELWB
Warranty and Servicing								
5-year / 250,000 km mechanical warranty (whichever occurs first) & 5-year Volkswagen Roadside Assistance		•	•	•	•	•	•	•
12-year anti-corrosion warranty		•	•	•	•	•	•	•
Up to 50,000 km (or flexible up to 2 years) oil service intervals		•	•	•	•	•	•	•

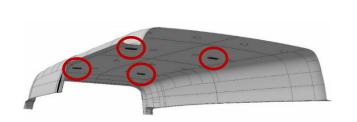
^{*}Maximum Retail Price (MRP) includes 15% GST and does not include on-road costs. Figures will change depending on model derivative and equipment fitted. All measurements listed are based on standard specification vehicles. The actual dimensions may differ slightly from the values stated here. Equipment may affect the unladen weight. A vehicles' actual payload, which is the difference between the gross vehicle weight and the unladen weight, can only be determined by weighing the individual vehicle. Specifications are subject to change without notice. Fuel consumption tested in accordance with EC directive 80/1268/EC & NEDC procedure unless stated otherwise. The fuel consumption is measured on European specification cars and may vary depending on specification, road condition, tyres and driving behaviour. Please refer to brochure for further information. Issued 6 January 2020.

Product Description

MRP

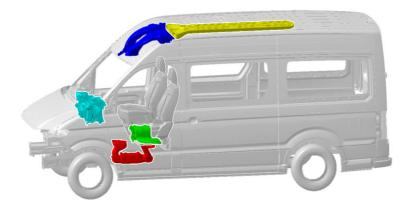
VW Minibus Package (ex factory)

- 5CE Interior Roof Trim
- 9CW 4X LED interior lights
- 6AD Air-conditioning with 2nd evaporator and 2nd heater core
- ZFP Window package
- 3TF Comfort Seat Plus on Front Passenger Side
- 8F1 Side Marker Lamps
- IL2 Acoustic Reversing Warning (only Crafter >3,500kg GVM)
- ZT0 Without partition
- 5V3 Hinges for rear wing doors (not 270° opening angle)
- 6B0 Without lashing rings
- YQA Deep black window tint in passenger compartment 5% VLT











*Maximum Retail Price (MRP) includes 15% GST and does not include on-road costs. Figures will change depending on model derivative and equipment fitted. All measurements listed are based on standard specification vehicles. The actual dimensions may differ slightly from the values stated here. Equipment may affect the unladen weight. A vehicles' actual payload, which is the difference between the gross vehicle weight and the unladen weight, can only be determined by weighing the individual vehicle. Specifications are subject to change without notice. Fuel consumption tested in accordance with EC directive 80/1268/EC & NEDC procedure unless stated otherwise. The fuel consumption is measured on European specification cars and may vary depending on specification, road condition, tyres and driving behaviour. Please refer to brochure for further information. Issued 6 January 2020.



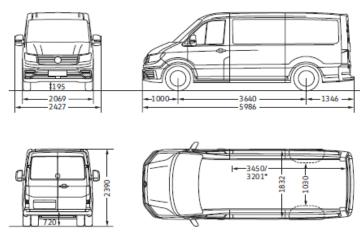
Model - Van	Code	Crafter 50 130kW MWB	Crafter 50 130kW LWB	Crafter 50 130kW ELWB
Maximum Retail Price – 8-Speed Automatic		\$87,000 SYBD8D	\$91,000 SYCD8D	\$93,500 SYDD8D
High Roof	3R2	•	•	•
Normal Roof	3R0	-\$2,200	-	-
Super High Roof including storage compartment accessible from load compartment (in white / in body colour)	ZD3 / 2S2 + 7N4	-	\$4,000 / \$5,000	\$4,000 / \$5,000
GVM Increase 5,500kg → Crafter 55 (increase payload by approx. 500kg)		\$5,000	\$5,000	\$5,000
Technical Data				
Power (kW) @ rpm		130 @ 3,600	130 @ 3,600	130 @ 3,600
Torque (Nm) @ rpm		410 @ 1,500 – 2,000	410 @ 1,500 – 2,000	410 @ 1,500 – 2,000
Engine Displacement		1,968cc	1,968cc	1,968cc
Cylinders		Four	Four	Four
Fuel Type		Diesel	Diesel	Diesel
Fuel Injection system – Common rail direct injection		•	•	•
Induction system		Twin Turbo	Twin Turbo	Twin Turbo
Fuel tank volume in L	0M0	75	75	75
Ad Blue tank volume in L		18	18	18
Emission Standard		EU VI	EU VI	EU VI
Alternator, max charging current (A)	8GV	180A	180A	180A
Top Speed Limiter	7H3	120 km/h	-	-
Fuel Consumption (L/100km)				
Urban*		11.2	11.2	11.3
Extra-urban*		7.3	7.3	7.4
Combined*		8.7	8.7	8.8
Vehicle Weights and Dimensions*				
Unladen weight (kg)*		2,583	2,704	2,773
Payload based on manual transmission (kg)*		2,417	2,296	2,227
Gross Vehicle Mass (kg)*		5,000	5,000	5,000
Axle load limit – front / rear (kg)*		2,220 / 3,500	2,220 / 3,500	2,220 / 3,500
Gross Train Mass (kg) 12% gradient		8,000	8,000	8,000
Trailer weight braked 12% gradient / unbraked		3,500/750	3,500/750	3,500/750

^{*}Maximum Retail Price (MRP) includes 15% GST and does not include on-road costs. Figures will change depending on model derivative and equipment fitted. All measurements listed are based on standard specification vehicles. The actual dimensions may differ slightly from the values stated here. Equipment may affect the unladen weight. A vehicles' actual payload, which is the difference between the gross vehicle weight and the unladen weight, can only be determined by weighing the individual vehicle. Specifications are subject to change without notice. Fuel consumption tested in accordance with EC directive 80/1268/EC and based on NEDC procedure unless stated otherwise. The fuel consumption is measured on European specification cars and may vary depending on specification, road condition, tyres and driving behaviour. Please refer to brochure for further information. Issued 11 March 2020.

Key: • (Standard) NCO (No Cost Option) - (Not available)

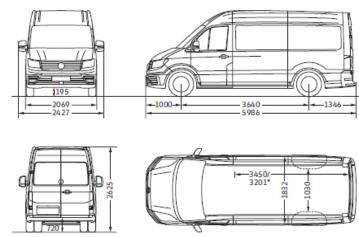
Model - Van	Code	Crafter 50 130kW MWB	Crafter 50 130kW LWB	Crafter 50 130kW ELWB
Trailer nose weight in kg*		120	120	120
Roof load limit in kg*		150	150	150
Load volume in m³ (Super High Roof)		10.7	13.6 (TBC)	15.5 (17.5)

Crafter 50/55 Delivery Van medium wheelbase with normal roof



*Load compartment length, max. (at floor level)/load compartment length, min.

Crafter 50/55 Delivery Van medium wheelbase with high roof



*Load compartment length, max. (at floor level)/load compartment length, min.

load compartment, height (mm)	1,626
load compartment, volume (m³)	9.3
lateral sliding door, width x height (mm)	1,311 x 1,487
rear wing doors, width x height (mm)	1,552 x 1,505

load compartment, height (mm)	1,861
load compartment, volume (m³)	10.7
lateral sliding door, width x height (mm)	1,311 x 1,722
rear wing doors, width x height (mm)	1,552 x 1,740

^{*}Maximum Retail Price (MRP) includes 15% GST and does not include on-road costs. Figures will change depending on model derivative and equipment fitted. All measurements listed are based on standard specification vehicles. The actual dimensions may differ slightly from the values stated here. Equipment may affect the unladen weight. A vehicles' actual payload, which is the difference between the gross vehicle weight and the unladen weight, can only be determined by weighing the individual vehicle. Specifications are subject to change without notice. Fuel consumption tested in accordance with EC directive 80/1268/EC and based on NEDC procedure unless stated otherwise. The fuel consumption is measured on European specification cars and may vary depending on specification, road condition, tyres and driving behaviour. Please refer to brochure for further information. Issued 11 March 2020.

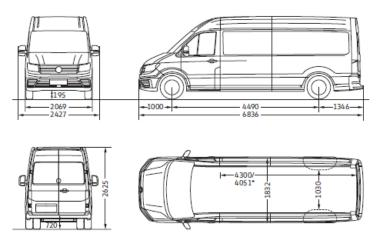
Code

Crafter 50/55 Delivery Van long wheelbase with super-high roof

Crafter 50 130kW MWB Crafter 50 130kW LWB

Crafter 50 130kW ELWB

Crafter 50/55 Delivery Van long wheelbase with high roof



*Load compartment length, max. (at floor level)/load compartment length, min.

\$\frac{1195}{2069} \rightarrow \frac{1000}{8836} \rightarrow \frac{1346}{8836} \rightarrow \frac{1346}{8836} \rightarrow \frac{1346}{8836} \rightarrow \frac{1346}{8836} \rightarrow \frac{1300}{8836} \rightarrow \frac{1346}{8836} \rightarrow \frac

*Load compartment length, max. (at floor level)/load compartment length, min.

load compartment, height (mm)	1,861
load compartment, volume (m³)	13.6
lateral sliding door, width x height (mm)	1,311 x 1,722
rear wing doors, width x height (mm)	1,552 x 1,740

load compartment, height (mm)	2,089
load compartment, volume (m³)	15.3
lateral sliding door, width x height (mm)	1,311 x 1,722
rear wing doors, width x height (mm)	1,552 x 1,740

Load Compartment

Load Comparancia				
Without floor covering in passenger/load compartment, with covering for locking mechanism on tailgate/rear wing doors	5BA	•	•	•
Wooden floor covering in load compartment, with loading edge	5BD	\$1,000	\$1,000	\$1,000
Rear side trim panel in passenger/load compartment made of medium-height hardboard	5DB	•	•	•
Rear side trim panel in load compartment made of plywood, extending up to the roof frame	5DU	\$700	\$700	\$700
Without rear side trim panel passenger load compartment	5DA	NCO	NCO	NCO
Cargo area partition with fixed window	3CG	•	•	•
Cargo area partition – removal of partition (Forces: Child safety lock in load compartment, Without grab handle on B-pillar in load/passenger compartment)	ZT0	NCO	NCO	NCO

^{*}Maximum Retail Price (MRP) includes 15% GST and does not include on-road costs. Figures will change depending on model derivative and equipment fitted. All measurements listed are based on standard specification vehicles. The actual dimensions may differ slightly from the values stated here. Equipment may affect the unladen weight. A vehicles' actual payload, which is the difference between the gross vehicle weight and the unladen weight, can only be determined by weighing the individual vehicle. Specifications are subject to change without notice. Fuel consumption tested in accordance with EC directive 80/1268/EC and based on NEDC procedure unless stated otherwise. The fuel consumption is measured on European specification cars and may vary depending on specification, road condition, tyres and driving behaviour. Please refer to brochure for further information. Issued 11 March 2020.

Model - Van	Code	Crafter 50 130kW MWB	Crafter 50 130kW LWB	Crafter 50 130kW ELWB
Lashing rings for load restraint	6B1	10x	12x	14x
Closed side panel in load compartment, rear, left and right	4FA & 4JA	•	•	•
Closed side panel in load compartment, front, left and right	4DA & 4EA	•	•	•
Closed side panel in load compartment, centre, left and right	6VA & 6WA	•	•	•
Side window in passenger/load compartment, front left and right, fixed	4DE & 4EE	\$600	\$600	\$600
Side window in passenger/load compartment, front left and right, movable	4DM & 4EM	\$800	\$800	\$800
Sliding door, left and right	5Q2 & 5R2	•	•	•
Rear wing doors with window aperture	ZHF	•	•	•
Hinges for rear wing doors with increased opening angle (max. 270°)	5V4	•	•	•
Heated rear windows	4HH	•	•	•
C-rails on side panels in load compartment	6L6	\$450	\$450	\$450
Load compartment lighting: 4 LED spots	9CW	\$350	\$350	\$350
Two 12V outlets in the cab (in the dashboard) and 2 beverage holders	EU1 & 9JA	•	•	•
Two 12V outlets in cab/load compartment (one at the C- and 1 at the D-pillar)	7B3	\$100	\$100	\$100
Interior sound insulation measures, PLUS	3W3	•	•	•
Air-conditioning (Climatic) system for front cabin with semi-automatic control and outside temperature display	ZK1	•	•	•
Storage compartment over cab	QE4	•	•	•
Storage compartment over cab, accessible from load compartment	7N4	\$300	\$300	\$300
Rubber floor covering in cab	5AC	•	•	•
2 Standard interior lights in passenger / load compartment	9CC	•	•	•
Safety and Security				
3-point automatic seat belts, height-adjustable with electric seat-belt tensioners in front	3QN	•	•	•
Driver and front passenger airbag with front passenger airbag de-activation	4UF	•	•	•
Side and Curtain Airbag for driver and front passenger (Note: Not Available with Super High Roof)	4X3	\$1,800	\$1,800	\$1,800
Electronic Stability Control (ESP) and anti-lock brake system (ABS)	1AS	•	•	•
Central locking system with safe securing and radio remote control	412	•	•	•
Electronic vehicle immobilisation device (transponder)	7AA	•	•	•
Warning buzzer and light for driver seat belt not fastened	9P1	•	•	•
Electromechanical Power Steering	***	•	•	•
2 remote control folding keys	8QJ	•	•	•
Wheels and Suspension				
Steel wheels 6.5J x 16 in silver (dual tires in rear)	F85	•	•	•
Spare wheel (steel wheel) with original equipment tire, tool kit, and jack	ZR8	•	•	•
Tires 205/75 R16 C113/111	Q69	•	•	•

^{*}Maximum Retail Price (MRP) includes 15% GST and does not include on-road costs. Figures will change depending on model derivative and equipment fitted. All measurements listed are based on standard specification vehicles. The actual dimensions may differ slightly from the values stated here. Equipment may affect the unladen weight. A vehicles' actual payload, which is the difference between the gross vehicle weight and the unladen weight, can only be determined by weighing the individual vehicle. Specifications are subject to change without notice. Fuel consumption tested in accordance with EC directive 80/1268/EC and based on NEDC procedure unless stated otherwise. The fuel consumption is measured on European specification cars and may vary depending on specification, road condition, tyres and driving behaviour. Please refer to brochure for further information. Issued 11 March 2020.

Model - Van	Code	Crafter 50 130kW MWB	Crafter 50 130kW LWB	Crafter 50 130kW ELWB
Disc brakes in front - 16-inch fit Crafter 50, 17-inch fit on Crafter 55	1LA	•	•	•
Mud Flaps in front and rear	6N2	•	•	•
Standard suspension system and shock absorption. McPherson suspension in front and 3-layer leaf springs in rear for twin tires.	1BA	•	•	•
Heavy-duty suspension system and shock absorption, heavy-duty stabilizers	2MG	\$700	\$700	\$700
Exterior Features				
Paint – Solid colours		•	•	•
Paint – Metallic / Pearl Effect		\$2,600	\$2,600	\$2,600
Grey Bumper in front with painted trim panel in body colour, radiator grille unpainted with chrome moulding	2JF + 6KA	•	•	•
Trailer hitch preparation (incl. trailer stabilisation), wiring harness, outlet, and electronic control unit	1D7	•	•	•
Windshield wiper intermittent control with light and rain sensor and separate daytime running lights with automatic headlamp activations	ZA3	•	•	•
Halogen twin lamps	8ID	•	•	•
LED headlamps with separate LED daytime running lights	8IT	\$2,000	\$2,000	\$2,000
Step in rear, extending over full width (forces side marker lamps, removes 1D7, 1D8 incompatible - trailer hitch preparation)	QT4	\$300	\$300	\$300
Step in rear, extending over half width (forces 1D8 – trailer hitch preparation)	QT9	\$200	\$200	\$200
Heat-insulating windshield made of laminated glass	4GF	•	•	•
Side marker lamps	8F1	•	•	•
Exterior mirrors, power-adjustable, heated and electric folding	6XP	•	•	•
Dimming breakaway interior rear-view mirror	4L2	•	•	•
Acoustic warning when reverse gear is engaged, de-activatable	IL2	\$500	\$500	\$500
Terminal block and preparation for function control module	IP4	•	•	•
Trendline Package (Four 12V outlets in cab, overhead storage compartment & reading light, chrome package, interior sound insulation measures, illuminated & lockable glove compartment, front fog lamps with cornering light, step illumination in front – de-activatable)	ZTL	\$1,300	\$1,300	\$1,300
Driver Assistance Features	· -			-
Cruise control system incl. speed limiter	8T6	•	•	•
Adaptive Cruise Control ACC up to 160 km/h, incl. speed limiter	8T8	\$1,250	\$1,250	\$1,250
Hill Start Assist	UG1	•	•	•
Forward Collision Warning Front Assist with Emergency Braking	6K2	•	•	•
Lane change system Side Assist with Blind Spot Monitor, electric folding mirrors and park distance control in front and rear with active side protection and Rear Traffic Alert	ZSA	•	•	•
Side Wind Compensation	KJ1	•	•	•
Autonomous Post-Collision Braking	***	•	•	•
Height and reach adjustable steering column	2ZA	•	•	•
Multi-function steering wheel including multi-function display "Plus". Instrument cluster with display of speed, total/trip mileage, rpm, fuel gauge, and time	2ZA & 9S5 & U5A	•	•	•
Rear view camera system	KA1	•	•	•

^{*}Maximum Retail Price (MRP) includes 15% GST and does not include on-road costs. Figures will change depending on model derivative and equipment fitted. All measurements listed are based on standard specification vehicles. The actual dimensions may differ slightly from the values stated here. Equipment may affect the unladen weight. A vehicles' actual payload, which is the difference between the gross vehicle weight and the unladen weight, can only be determined by weighing the individual vehicle. Specifications are subject to change without notice. Fuel consumption tested in accordance with EC directive 80/1268/EC and based on NEDC procedure unless stated otherwise. The fuel consumption is measured on European specification cars and may vary depending on specification, road condition, tyres and driving behaviour. Please refer to brochure for further information. Issued 11 March 2020.

Model - Van	Code	Crafter 50 130kW MWB	Crafter 50 130kW LWB	Crafter 50 130kW ELWB
Park distance control in front and rear with active side protection	9X0	•	•	•
Trailer manoeuvring system Trailer Assist, Park Assist, and park distance control with active side protection & Removable and lockable trailer hitch (incl. trailer stabilisation)	9X3 & 1D2	\$4,200	\$4,200	\$4,200
Seats and Upholstery				
Comfort seat "Plus" for driver (Backrest adjustment, Longitudinal adjustment, 4 – track electrical lumbar support, 2x armrests, seat cushion for adjustment, height adjustment)	3SF	•	•	•
Comfort seat "Plus" for passenger	3TF	NCO	NCO	NCO
2-seater front passenger bench seat with storage compartment	3TS	•	•	•
Swivel seat – driver. Forces a fold-down hand brake. N/A with bench seat	3SD	\$300	\$300	\$300
Swivel seat – passenger	3TD	\$150	\$150	\$150
Seat trim covers in fabric "Austin"	DM - N0L	•	•	•
Multimedia				
Radio "Composition Media" with 8-inch touch screen, 4 speakers and 2 woofers, mobile phone interface, USB interface (compatible with iPod/ iPhone/iPad), AUX-IN jack, and electronic interface, illuminated glove compartment with lockable lid, Multi-function display "Plus" + APP CONNECT	Z34, 9ZX 8RE	•	•	•
Navigation system "Discover Media" with 8-inch touch screen, 4 speakers and 2 woofers, mobile phone interface with WLAN, USB interface (compatible with iPod/ iPhone/iPad), AUX-IN jack, and electronic interface, illuminated glove compartment with lockable lid, Multi-function display "Plus" + APP CONNECT NOTE: Available for vehicles landing Q4 2019 onward	Z44,9ZX, 77T, 8RE	\$1,000	\$1,000	\$1,000
Warranty and Servicing				
5-year / 250,000 km mechanical warranty (whichever occurs first) & 5-year Volkswagen Roadside Assistance		•	•	•
12-year anti-corrosion warranty		•	•	•

- (Not available)

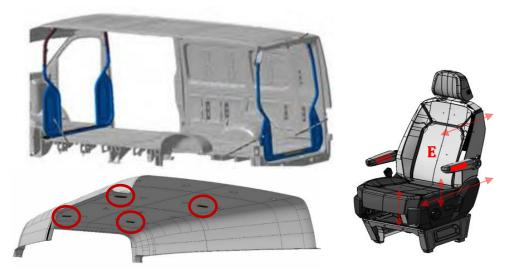
^{*}Maximum Retail Price (MRP) includes 15% GST and does not include on-road costs. Figures will change depending on model derivative and equipment fitted. All measurements listed are based on standard specification vehicles. The actual dimensions may differ slightly from the values stated here. Equipment may affect the unladen weight. A vehicles' actual payload, which is the difference between the gross vehicle weight and the unladen weight, can only be determined by weighing the individual vehicle. Specifications are subject to change without notice. Fuel consumption tested in accordance with EC directive 80/1268/EC and based on NEDC procedure unless stated otherwise. The fuel consumption is measured on European specification cars and may vary depending on specification, road condition, tyres and driving behaviour. Please refer to brochure for further information. Issued 11 March 2020.

Product Description

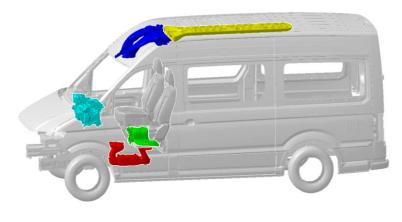
Price

Bus Package Premium for Crafter 50 ELWB (ex factory):

- 5CE Interior Roof Trim (ex Parts)
- 2Y1 Rollover Protection
- 9CW 4X LED interior lights
- 6AD Air-conditioning with 2nd evaporator and 2nd heater core
- ZFP Window package
- 3TF Comfort Seat Plus on Front Passenger Side
- 8F1 Side Marker Lamps
- IL2 Acoustic Reversing Warning
- ZT0 Without partition
- 5V3 Hinges for rear wing doors (not 270° opening angle)
- 6B0 Without lashing rings
- YQA Deep black window tint in passenger compartment 5% VLT



\$6,100





*Maximum Retail Price (MRP) includes 15% GST and does not include on-road costs. Figures will change depending on model derivative and equipment fitted. All measurements listed are based on standard specification vehicles. The actual dimensions may differ slightly from the values stated here. Equipment may affect the unladen weight. A vehicles' actual payload, which is the difference between the gross vehicle weight and the unladen weight, can only be determined by weighing the individual vehicle. Specifications are subject to change without notice. Fuel consumption tested in accordance with EC directive 80/1268/EC and based on NEDC procedure unless stated otherwise. The fuel consumption is measured on European specification cars and may vary depending on specification, road condition, tyres and driving behaviour. Please refer to brochure for further information. Issued 11 March 2020.